



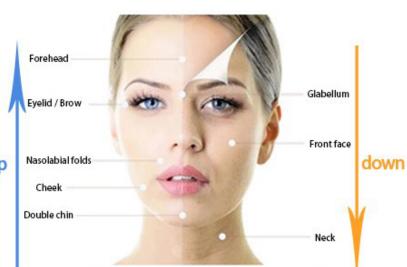
Collagen contraction and remolding



Pigmentation removal



Skin tightening



SKIN RECONSTRUCTION



Vaginal tighetning



Scar removal



Stretch mark removal



Five therapeutic heads

Equipped with scanning head * 1 / cutting head * 1 / private head * 3

Scanning head efficacy

Tender skin/shrink pores/remove striae gravidarum and chloasma

Cutting head efficacy

Removing sarcoma / nevus

Efficacy of private head


Tighten vagina / tender vulva / tender vulva




scanning head cutting head

private head







Trachea

Adjustable dot shape and size

Shape display

Product Information

Function of CO2 fractional laser machine :

- 1. Laser resurfacing surgery
- 2. Laser wrinkle removal surgery
- 3. Laser scar removal surgery
- 4. Laser blepharoplasty

5.Other applications: Removal of pimented naevus, chloasmas, freckles, age pigments, warts, seborrheic keratosis, syringoma, acnes, milia, striae gravidarum; Pore shrinkage; Skin tightening; Laser hairtransplant; Laser breast augmentation and etc.



CO2 FRACTIONAL LASER CLEARLY DIFFERENT

BENEFITS



Enabling High Peak Power



Supreme Feature-Set



Versatile Platform Enabling Multiple Patient-Tailored Treatment Options



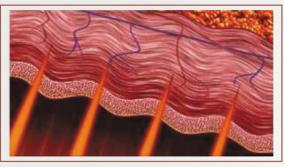
Suitable for All Skin Types

Work Theory

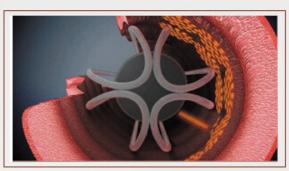
It concerntrated trearmal heating of the vaginal tissue inner layers induces collagen and elastine contraction and regeneration of these proteins in the longer term. These molecular signal activate the entire wound healling process of the body's local immune system. The treatment outcome is the complete remodeling of the vaginal tissue in addition to re-establishment of firm "young like" vaginal tissue embedded with string-like, thick and long collagen fibers.



1.Laser irradiation angle can be adjusted



3. The area of the laser is compact edge contraction

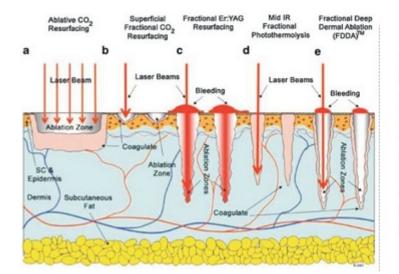


2.Laser irradiation can be rotated 360 degrees



4. vaginal walls shrink and tightening

WORKING PRINCIPL ()



The co2 laser uses a unique head piece which tracks the CO2 10.6 um wavelength light as it passes light through its optical lens to penetrate the skin. We can control the depth of the penetration from only a few micrometers in depth (only as deep as a few sheets of paper) to much deeper with tiny thermal channels. This will also determine the length of healing, the number of treatments and the cost. Each thermal channel creates a small micro-injury but does not significantly disturb or disrupt the surrounding tissue.

Treatment effect comparison



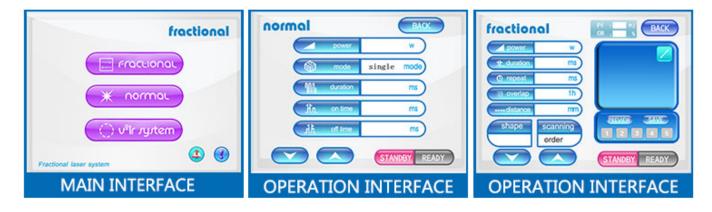
Screen Display

10.4 inch true touch screen, 6 kinds skin type for choice. * 10.4 inch true color big touch screen * Super cool touch experience

 \ast 6 language for your choice, special language can be added

- * OEM service are accepted, such as adjust parameter, include energy/frequency/pulse width
- * 12 types output patterns





Laser Type Laser Wavelength Laser power Light system Carbon Dioxide Fractional Laser 1060nm up to 40W(optional) 7 joint arms

Pulse Duration	100-5000us
Facula	single mode
Focussed diameter of the beam	0.25mm
Focal area	0.05mm2
Output form	Ultra Pulse, fractional
Work Mode	Intermittent loading
Scanning Mode	Sequence, random, parallel (switchable)
Scanning Shapes	Triangle/square/rectangle/round/oval/hexagon/linear
Area of diagram	≤20mm*20mm
Interface Colorful Touch Screen	10.4 inch
Refrigerating system	Air-cooling, water-cooling
Input Power	AC 230V±10%,50HZ/ AC 110V±10% 60HZ
Spot size	\geq 0.2mm at the focus
Radiation time / Interval time	0.01 1 s
Aiming beam	635nm infrared ray
Power supply	110/220V+10% 60HZ 6A

U.S. FOOI				Follow FDA En l	Español SEARCH
ome Food Drug	s Medical Devi	ices Radiation-Emitting Produ	cts Vaccines, Blood & Biologics	Animal & Veterinary Co	osmetics Tobacco Products
0(k) Prem					≜ ¤ ⊵
CDRH SuperSearch			dverse Events Recalls PMA HE ducts X-Ray Assembler Medsun R		rds
	New Search			Back To Search	n Results
		Device Classification Name 510(K) Number	Powered Laser Surgical Instrument K200525		
		Device Name	Medical Diode Laser Hair Removal System		
	L L	Applicant	Weifang Mingliang Electronics CO., LT No.13426, Yuqing Street, High-Tech D Weifang, CN 261000		
		Applicant Contact	Li Mingliang		
		Correspondent	Beijing Believe-Med Technology Servic Rm. 912, Building#15, XiYueHui, No.5 FangShan District Beijing, CN 102401		
		Correspondent Contact	Ray Wang		
		Regulation Number	878.4810		
		Classification Product Code	GEX		
			03/02/2020		
		Date Received			
		Decision Date	05/27/2020		
		Decision Date Decision	05/27/2020 Substantially Equivalent (SESE)		
		Decision Date Decision Regulation Medical Specialty	05/27/2020 Substantially Equivalent (SESE) General & Plastic Surgery		
		Decision Date Decision Regulation Medical Specialty 510k Review Panel	05/27/2020 Substantially Equivalent (SESE) General & Plastic Surgery General & Plastic Surgery		
		Decision Date Decision Regulation Medical Specialty 510k Review Panel Type	05/27/2020 Substantially Equivalent (SESE) General & Plastic Surgery General & Plastic Surgery Traditional		
		Decision Date Decision Regulation Medical Specialty 510k Review Panel	05/27/2020 Substantially Equivalent (SESE) General & Plastic Surgery General & Plastic Surgery		



